New DegreeWorks Responsive Dashboard

FACULTY & STAFF GUIDE

Table of Contents

ntroduction	2
How to Access DegreeWorks	
Degree Audit Elements	
Student Header	
Degree Progress	
Degree Requirements	
Elective Classes Allowed and Elective Classes Not Allowed	
Legend	
Process New Audit	
Save Audit	
What-If and Look Ahead	
Useful Links	
Email Students	
DegreeWorks Responsive Dashboard Sample	
Contact Us	

Introduction

Degree Works, the Degree Audit System has been upgraded, the upgrade includes new features for students to view their academic progress. This new Responsive Dashboard version brings a mobile friendly student dashboard with a fresh and clean look. This adaptable format displays appropriately across different devices and is ADA compliant for accessibility.

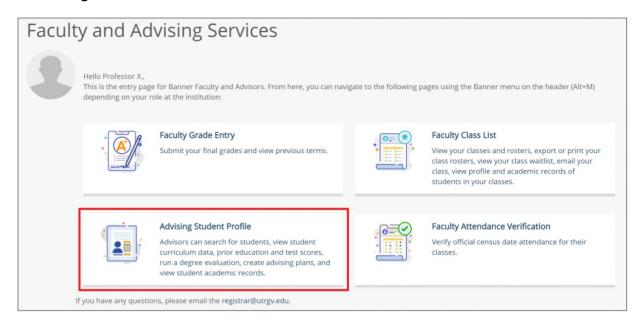
This guide highlights important areas for students with a comparison of where they were found in the classic version of the degree audit in conjunction with this new version.

How to Access DegreeWorks

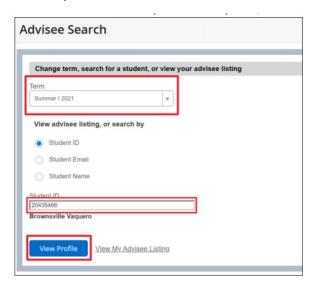
- 1. Login to the MyUTRGV student portal using an approved web browser.
 - Banner 9 Self-Service Registration is recommended on this web browser:



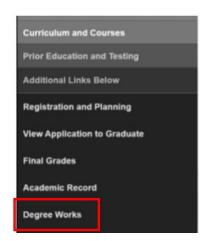
- 2. Select the Application ASSIST.
- 3. Click on Advising Student Profile.

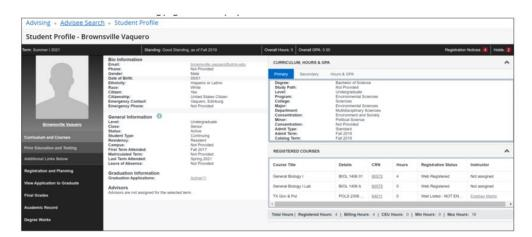


4. Select a term and search by one of the options, then click on View Profile.



- 5. The **Student Profile** landing page is now displayed for the student.
- 6. Click **DegreeWorks** on the left side menu.





For additional questions about the new ASSIST navigation, please visit the ASSIST User Guides page under U Central site.

https://www.utrgv.edu/ucentral/faculty-and-staff-resources/new-assist-guides-fs/index.htm

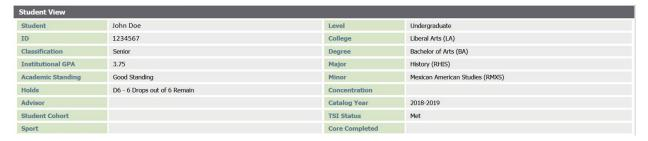
Degree Audit Elements

Student Header

The student header provides useful information at the top of the degree audit for viewing.

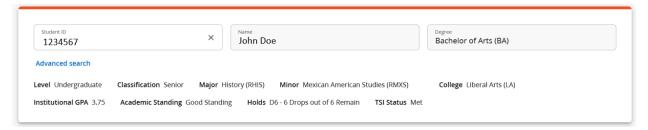
The student header in the classic dashboard is organized in two columns. It displays important information from different fields such as the student's name, UTRGV ID, classification, academic program information (college, degree type, major, minor and concentration, if applicable, catalog year), outstanding holds, student cohort, sport if an athlete, assigned academic advisor, if applicable, TSI status, and core complete date, if applicable.

Classic



In the new responsive dashboard, the order of this information is slightly different and only fields with available information will display.

Responsive




Degree Progress

Right below the Student Header in the academic audit you will find the student's progress toward degree.

In the classic view the progress toward degree is displayed as bars and in the responsive view is displayed as wheels.

Classic





Degree Requirements

The Degree Requirements section lists requirements needed to complete a degree and can be found right below the Degree Progress section in both dashboards. Requirements are also called blocks in DegreeWorks.

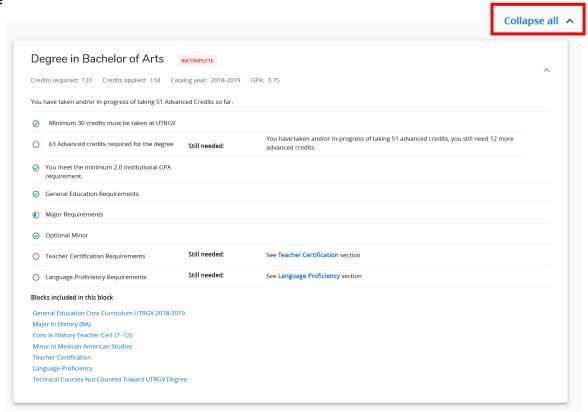
Classic

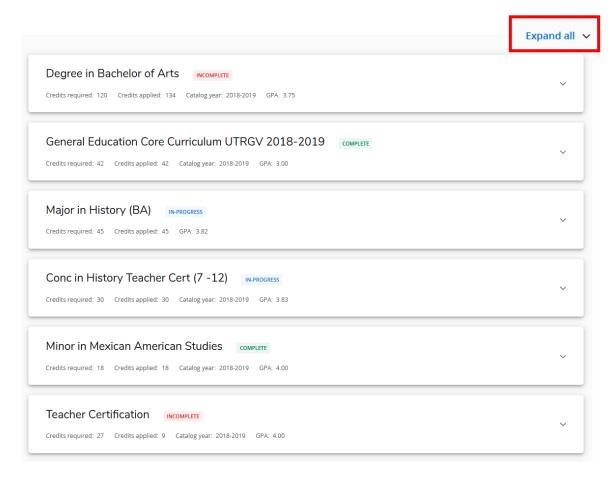


In Responsive Dashboard the degree requirements block is formatted like the classic dashboard with a list of check boxes that state whether requirements have been fulfilled or not.

The audit in Responsive Dashboard is still divided by blocks same as in the classic dashboard but now users will have the ability to collapse sections for quick navigation through to what they are looking for.

The rest of the degree audit is very similar on both dashboards. Blocks as Major Specific Core Curriculum, General Education Core, Major, Concentration, Minor, Teacher Certification, if applicable, are all listed in the same order as the classic dashboard.





Elective Classes Allowed and Elective Classes Not Allowed

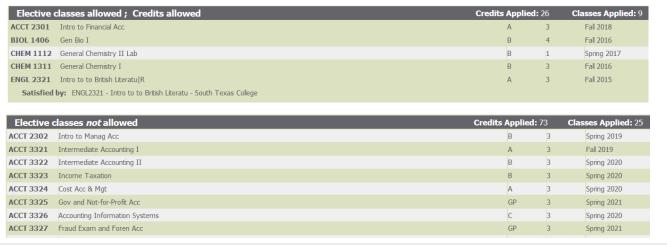
DegreeWorks also displays any additional courses that the student has taken, and they are usually divided between Elective Classes Allowed and Elective Classes No Allowed.

Elective Classes Not Allowed are any courses that exceeds the number of credits for Elective Classes Allowed or do not apply to any requirement in the academic audit.

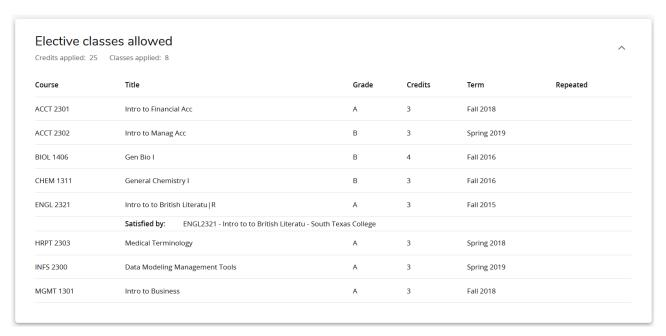
Students should pay attention to this area, since 'In-Progress' courses that appear in this section can affect financial aid eligibility.

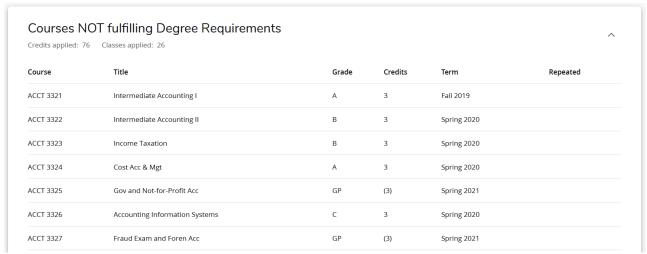
In the Responsive Dashboard the Elective Classes Not Allowed block was renamed to Courses Not Fulfilling Degree Requirements.

Classic



Responsive





Legend

This new dashboard also comes with an updated Legend of icons that look slightly different from the classic dashboard.

The icons in the classic dashboard are squares while in the responsive dashboard are circles. The colors for each icon are also very similar in both versions. Requirements completed will show in green, requirements not complete will show in red, and requirements with classes in-progress will show in blue.


Classic



The new responsive dashboard now includes a notation of (R) next to a course if the course has been repeated. It also includes a clipboard icon next to a course if the course has a prerequisite.

The legend can be found at the bottom of the audit page.

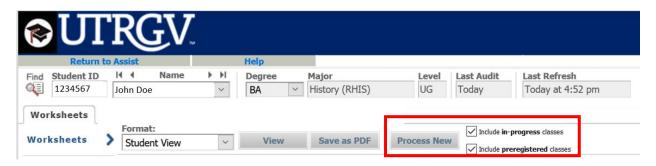
Responsive



Process New Audit

The Process New Audit feature located before the header in the classic dashboard is still available.

Classic



In Responsive Dashboard, the Process New Audit feature is located right below the student header. Users have the option to process new audits with preregistered or in-progress classes or without them.

Responsive



Save Audit

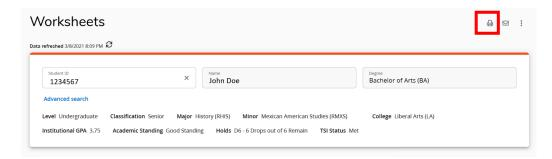
Same as in the classic dashboard, users can also save an audit.

Classic

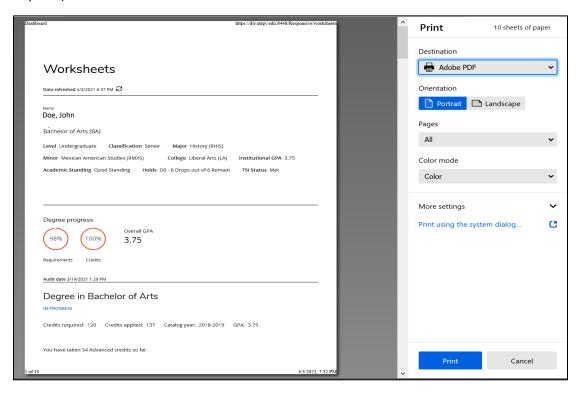


In Responsive Dashboard, the save audit option is shown with a printer icon located at the top right-side corner of the page.

Responsive



Once you click on the icon, the print window will popup. Select the destination (for example, paper printing or save as PDF in your computer).



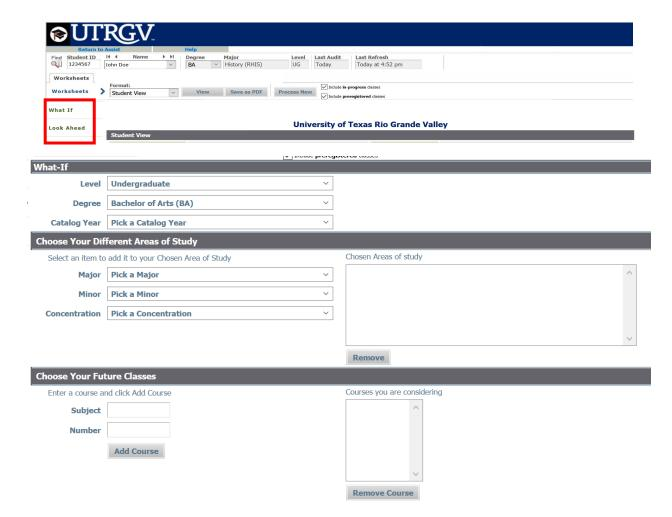
What-If and Look Ahead

Same as in the classic dashboard, the What-if tool allows students, faculty, and staff to apply the students' courses to different majors and minors whether the courses have been completed or in-progress.

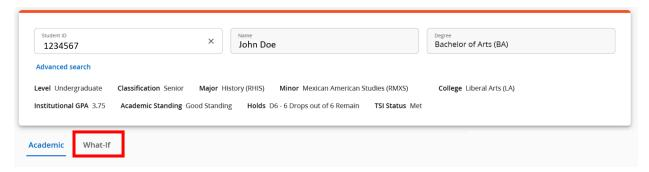
The user must select the catalog year, degree type, major. Some majors also require a concentration and/or a minor.

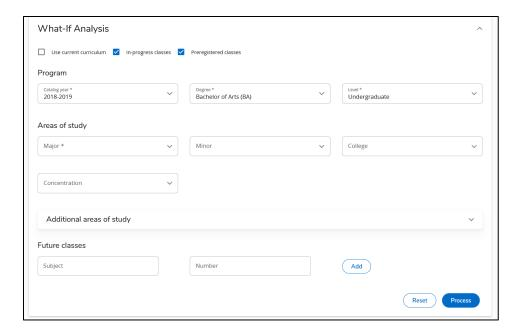
Be sure to select the approved combinations of major, concentration, minor, and degree type based on the catalog year chosen.

Classic



In the new dashboard, the Look Ahead audit has been combined with the What-If audit to improve efficiency in the user interface.





Useful Links

The Responsive Dashboard includes quick access to useful links. These are located at the top of the page and they can also be accessed through the navigation bar located on the right top corner of the page.

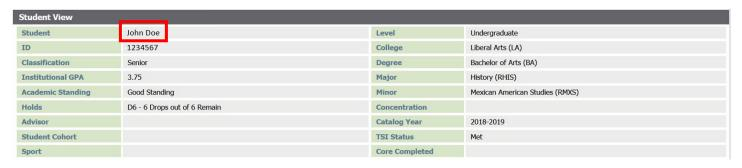


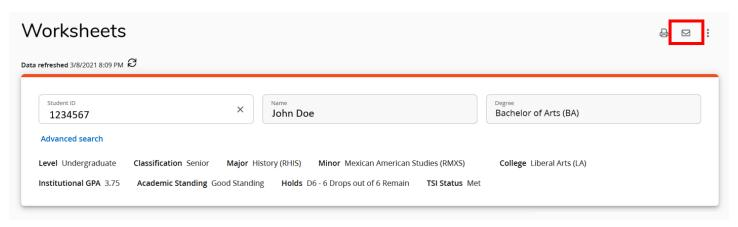
Email Students

Faculty and staff can contact students via email from DegreeWorks. In the classic dashboard the student's email is available by clicking on the student's name located in the header section.

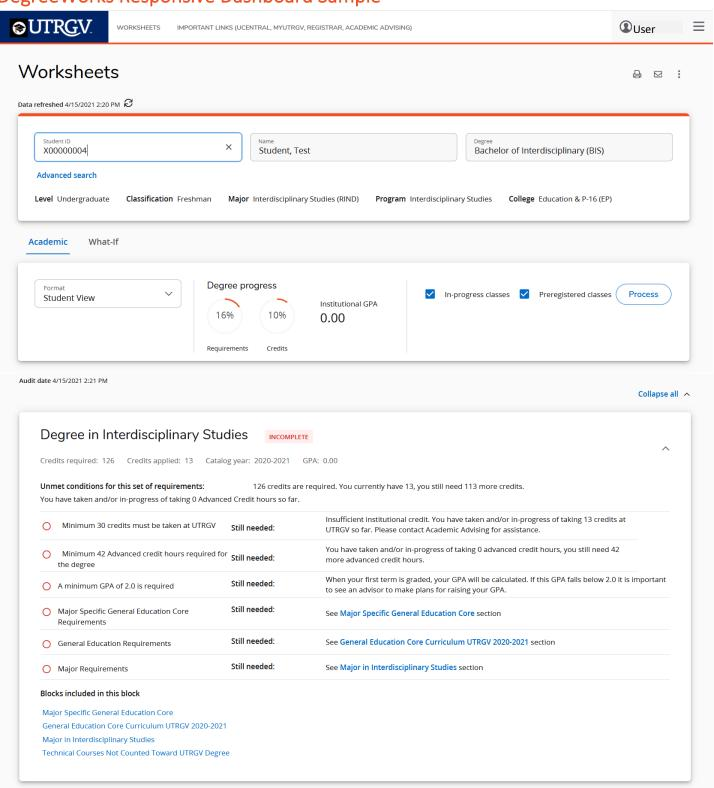
In the responsive dashboard this feature is located at the top right-side corner of the page by clicking the envelope icon.

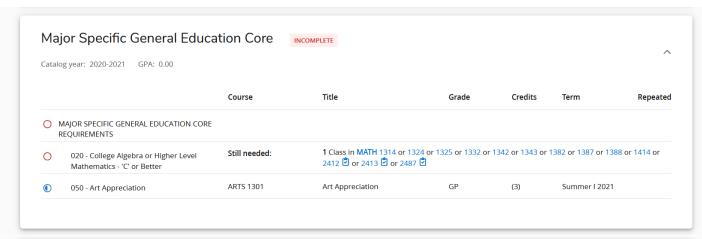
Classic

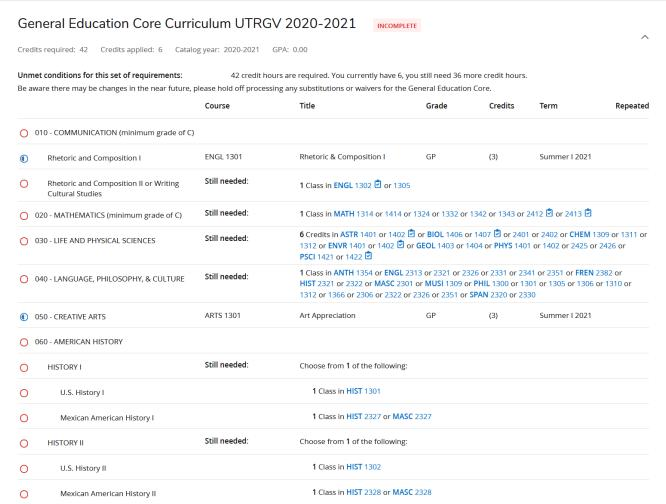




DegreeWorks Responsive Dashboard Sample

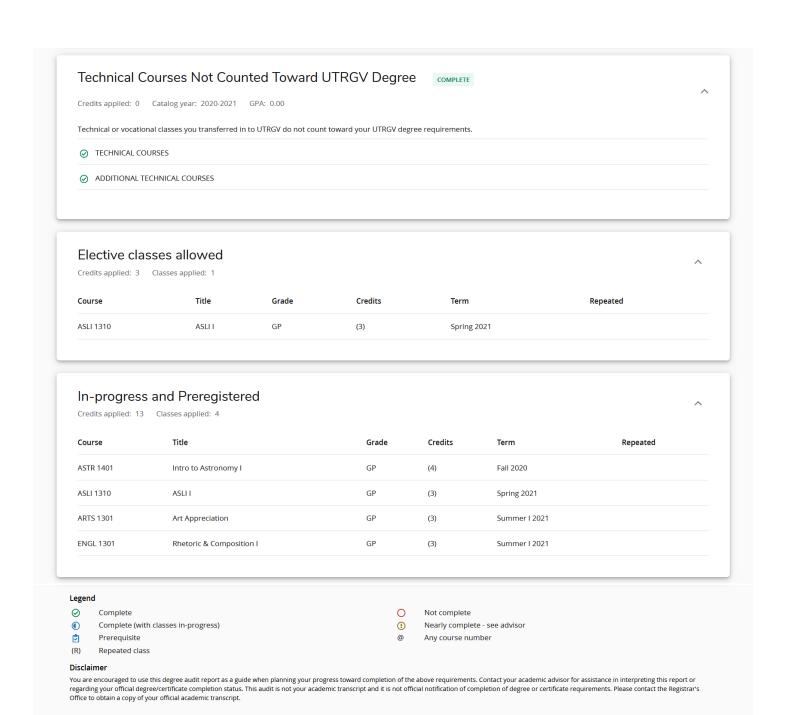






0	U.S. FEDERAL AND TEXAS GOVERNMENT		You must complete all of the following:
0	U.S. Federal Gov't & Politics		1 Class in POLS 2305
0	Texas Gov't & Politics		1 Class in POLS 2306
0	080 - SOCIAL & BEHAVIORAL SCIENCES	Still needed:	1 Class in ANTH 1324 or 2302 or 2351 or ECON 1301 or 2301 or ENGL 2315 or PHIL 1362 or PSYC 2301 or SOCI 1301
0 (090 - INTEGRATIVE/EXPERIENTIAL LEARNING	Still needed:	Choose from 2 of the following:
0	Applied Communication & Literacies		1 Class in COMM 1311 or 1315
0	Language, Philosophy & Culture		1 Class in ANTH 1354 or ENGL 2313 or 2321 or 2326 or 2331 or 2341 or 2351 or FREN 2382 or HIST 2321 or 2322 or MASC 2301 or MUSI 1309 or PHIL 1300 or 1301 or 1305 or 1306 or 1310 or 1312 or 1366 or 2306 or 2322 or 2326 or 2351 or SPAN 2320 or 2330
0	Science Labs/Other		3 Classes in ASTR 1401 or 1402
0	Interdisciplinary or Leadership or Humanities		3 Credits in ANTH 2311 or ENST 1301 or HONR 2388 or INDS 2390 or 2190 or QUMT 2398 or MGMT 1101 or WRLS 1100
0	Technologies		1 Class in CSCI 1380
0	Language Diversity & Writing		1 Class in WRLS 2301 or SPAN 2321

	dits required: 60 Credits applied: 4 GPA: 0.	.00						
Add	net conditions for this set of requirements: itional Sciences for Academic Content must be co ace BIOL 1407 with BIOL 1309 approved. Blanket	ursework not complete		ciences. Blanket Subs	titution to Replac		OL 1308 or	
		Course	Title	Grade	Credits	Term	Repeate	
0	A minimum 2.0 GPA is required in the major	Still needed:	Your GPA is 0.00; a GPA of 2	.0 is required in the n	najor			
0	A minimum 15 advanced credits required	Still needed:	A minimum of 15 credits in advanced coursework are required. You have taken 0 but need 15 more credits.					
0	ACADEMIC CONTENT - 30 CREDITS							
0	Teaching Music/Music Appreciation	Still needed:	1 Class in MUSI 1306 or 131	3				
0	Additional Science: BIOLOGY	Still needed:	1 Class in BIOL 1406 or 1407 😇 or 3301 or 4315					
•	Additional Science: RESTRICTED	ASTR 1401	Intro to Astronomy I	GP	(4)	Fall 2020		
0	Texas History	Still needed:	1 Class in HIST 3333					
0	Teaching Health & Wellness Elem Classroom	Still needed:	1 Class in KINE 3355					
0	Fundamentals of Mathematics I	Still needed:	1 Class in MATH 1350					
0	Fundamentals of Mathematics II	Still needed:	1 Class in MATH 1351					
0	Early Literacy Development	Still needed:	1 Class in READ 3320					
0	Reading Comprehension and Assessment	Still needed:	1 Class in READ 3324					
0	Literature/Disciplinary Learn in Elementary School	Still needed:	1 Class in READ 3350					
0	CONCENTRATION REQUIRED FOR THIS MAJOR	Still needed:	Students should select one c Language, or Special Educat	_	ntrations: Bilingu	ual Education, English	ı as a Second	
0	CONCENTRATION REQUIRED FOR THIS MAJOR			ion.			ı as a	



Contact Us For additional questions about DegreeWorks Responsive Dashboard, please contact us via email at certification@utrgv.edu.

April 20, 2021